

### Community Conversation: The 2019 Budget

#### Tuesday, July 31, 2018



### Who is Central Health?

Central Health is the local tax-funded public agency that ensures Travis County residents with low income get quality health care.



#### CENTRAL HEALTH HEALTH CARE FOR ALL





A Central Health and Seton partnership



### Partnerships















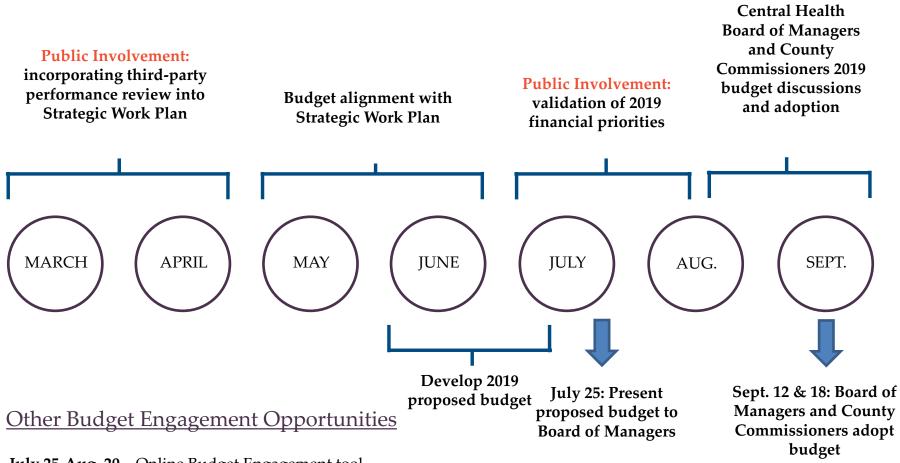








### FY 2019 Budget Timeline



July 25-Aug. 20 – Online Budget Engagement tool Aug. 31 – Budget Engagement Report posted on CentralHealth.net/2019Budget Aug. 29 & Sept. 5 – Budget public hearings

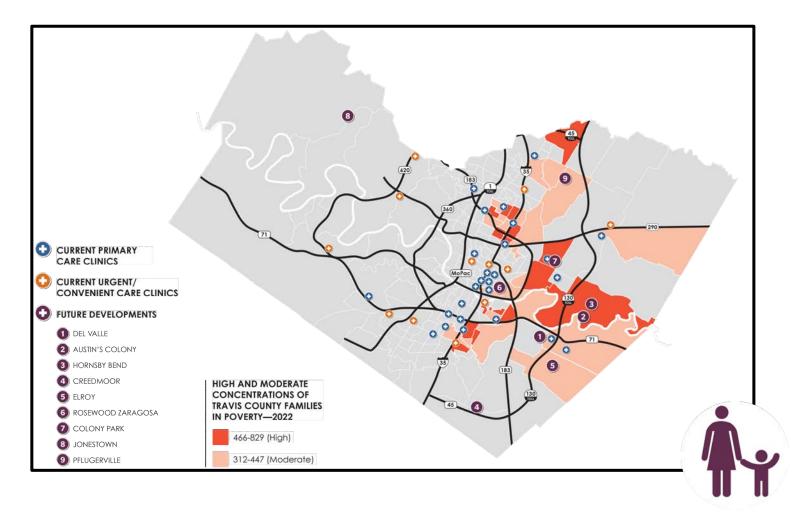


### Strategic Work Plan

- **Objective 1:** Develop and execute health care delivery strategy based on people and place
- **Objective 2:** Implement coordinated and patient focused health care system
- **Objective 3:** Implement sustainable financial model for health care delivery and system strategies through 2024



#### FINANCIAL PRIORITY: Expand health services





FINANCIAL PRIORITY: Expand health services

- A Not at all
- B Very Little
- C Neutral
- D Somewhat
- E To a Great Extent



#### FINANCIAL PRIORITY: Ensure everyone who needs health care can get it





# FINANCIAL PRIORITY: Ensure everyone who needs health care can get it

- A Not at all
- B Very Little
- C Neutral
- D Somewhat
- E To a Great Extent



# FINANCIAL PRIORITY: Ensure everyone in Travis County knows how to get health care





FINANCIAL PRIORITY: Ensure everyone in Travis County knows how to get health care

- A Not at all
- B Very Little
- C Neutral
- D Somewhat
- E To a Great Extent



# FINANCIAL PRIORITY: Support collaboration on prevention programs and non-clinical services





FINANCIAL PRIORITY: Support collaboration on prevention programs and non-clinical services

- A Not at all
- B Very Little
- C Neutral
- D Somewhat
- E To a Great Extent



#### FINANCIAL PRIORITY: Support a coordinated health care system for Travis County residents with low income



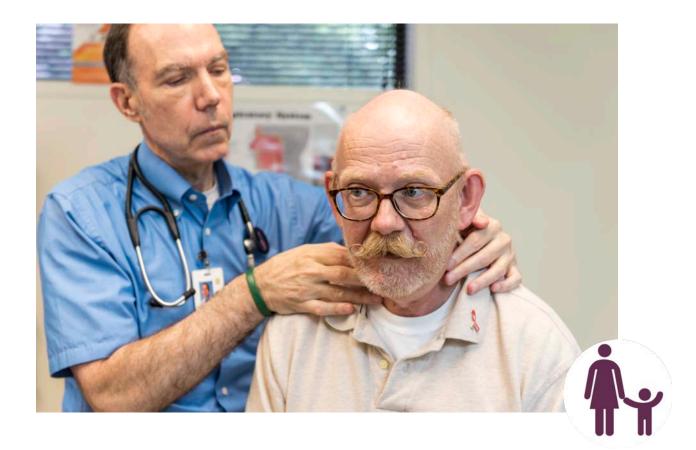


#### FINANCIAL PRIORITY: Support a coordinated health care system for Travis County residents with low income

- A Not at all
- B Very Little
- C Neutral
- D Somewhat
- E To a Great Extent



# FINANCIAL PRIORITY: Improve patient wait times, health outcomes and patient experience






# FINANCIAL PRIORITY: Improve patient wait times, health outcomes and patient experience

- A Not at all
- B Very Little
- C Neutral
- D Somewhat
- E To a Great Extent



### FINANCIAL PRIORITY: Improve continuity of care through integrated technology and information exchange





FINANCIAL PRIORITY: Improve continuity of care through integrated technology and information exchange

- A Not at all
- B Very Little
- C Neutral
- D Somewhat
- E To a Great Extent



#### FINANCIAL PRIORITY: Expand specialty care





#### FINANCIAL PRIORITY: Expand specialty care

- A Not at all
- B Very Little
- C Neutral
- D Somewhat
- E To a Great Extent



# FINANCIAL PRIORITY: Improve access to women's reproductive health





FINANCIAL PRIORITY: Improve access to women's reproductive health

- A Not at all
- B Very Little
- C Neutral
- D Somewhat
- E To a Great Extent



## FINANCIAL PRIORITY: Maximize revenue from real estate





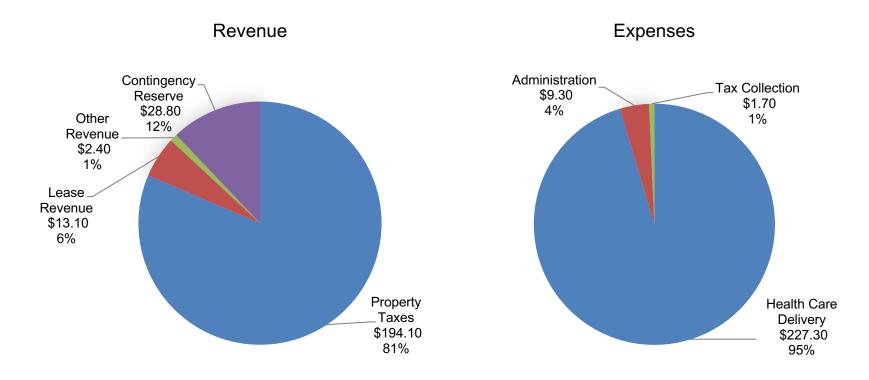
# FINANCIAL PRIORITY: Maximize revenue from real estate

- A Not at all
- B Very Little
- C Neutral
- D Somewhat
- E To a Great Extent



#### Proposed FY 2019 Budget

#### Total Proposed FY19 Budget: \$238.4 million\*



\*4.5% over effective



### FY 2019 Proposed Budget: Health Care Delivery

Description	FY 2018	FY 2019*	% of Total Health Care Delivery (FY 2019)*
Uncompensated Hospital Care & DSRIP	\$142,920,000	\$139,130,000	61.20%
<ul> <li>Health Care Services</li> <li>Primary, Behavioral, Specialty Care - Member payment to the Community Care Collaborative</li> <li>Women's Health Services</li> <li>Service Expansion</li> </ul>	\$37,895,356	\$38,590,334	16.98%
<ul> <li>Health Care Initiatives</li> <li>Downtown Campus Redevelopment (FY 2018 only)</li> <li>Health Care Initiatives</li> </ul>	\$4,860,644	\$1,400,000	0.62%
<ul> <li>Health Care Operating Expenses</li> <li>Enrollment &amp; Eligibility Staff</li> <li>ACA Education and Enrollment</li> <li>Health Promotion</li> <li>Downtown Campus Redevelopment (FY 2019)</li> </ul>	\$10,911,902	\$15,867,318	6.98%
<ul> <li>Reserves</li> <li>Capital, emergency, Sendero risk-based, and contingency</li> </ul>	\$29,068,508	\$30,971,197	13.62%
Debt Service	\$1,372,795	\$1,372,818	0.60%
Total Health Care Delivery	\$227,029,205	\$227,331,666	100.00%

\*4.5% over effective



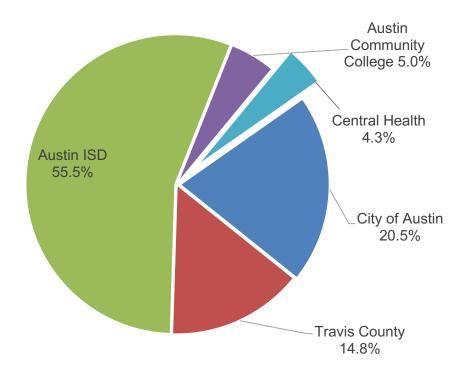
### FY 2019 Proposed Tax Rate

	FY 2018	FY 2019 (4.5%)	FY 2019 (5%)	FY 2019 (6%)
Average Taxable Homestead Value	\$305,719	\$326,895	\$326,895	\$326,895
Tax Rate	10.7385¢	10.3742¢	10.4235¢	10.5221¢
Tax Bill	\$328.30	\$339.13	\$340.74	\$343.96
Annual Increase		\$10.82	\$12.44	\$15.67



### Where do our property taxes go?

FY 2018 Travis County Tax Entity Percentages





FINANCIAL PRIORITY: Improve patient wait times, health outcomes and patient experience

Is the amount you pay in property taxes to support health care in Travis County too much, too little or about right?

A – Too much B – Too little C – About right





